

University of Huddersfield Repository

Armitage, Rachel

What Works in Reducing Burglary: A Review of Secured by Design

Original Citation

Armitage, Rachel (2017) What Works in Reducing Burglary: A Review of Secured by Design. In: What Works in Crime Reduction Conference, 24th January 2017, London, UK. (Unpublished)

This version is available at http://eprints.hud.ac.uk/id/eprint/31236/

The University Repository is a digital collection of the research output of the University, available on Open Access. Copyright and Moral Rights for the items on this site are retained by the individual author and/or other copyright owners. Users may access full items free of charge; copies of full text items generally can be reproduced, displayed or performed and given to third parties in any format or medium for personal research or study, educational or not-for-profit purposes without prior permission or charge, provided:

- The authors, title and full bibliographic details is credited in any copy;
- A hyperlink and/or URL is included for the original metadata page; and
- The content is not changed in any way.

For more information, including our policy and submission procedure, please contact the Repository Team at: E.mailbox@hud.ac.uk.

http://eprints.hud.ac.uk/

Crime Prevention through Environmental Design (CPTED) and Secured by Design (SBD): What Works?

Professor Rachel Armitage
Director: Secure Societies Institute









Today's presentation

- What Works review of Secured by Design (SBD) led by UCL (Aiden Sidebottom) – March/April.
- Focus today on my research:
 - Impact of CPTED on police recorded crime.
 - Impact of CPTED on offender decision making.
 - Effectiveness of SBD.
 - Some discussion of challenges of evaluating what works.









Crime Prevention through Environmental Design (CPTED)

What is it?









A method of reducing crime through the design and manipulation of the built environment (planning stage)

Houses

Schools

Hospitals

Commercial

Railway stations









Creating Defensible Space

University of HUDDERSFIELD

Use of design to create **symbolic barriers** that portray the message that an area is private.







Limiting through movement

University of HUDDERSFIELD

Less opportunities to **notice** the house.

Less access/escape routes.





Offenders are more likely to be **observed** (or feel like that are being observed) by neighbours and/or passers by.





Management and maintenance

University of HUDDERSFIELD

The area is well maintained giving the impression that **people care** and would challenge the offender if observed.







Standards of physical security



	The house is difficult to get into . Doing so would take time and would be likely to raise suspicion.	
_		

Secured by Design: Standards based on principles of CPTED HUDDERSFIELD



Implementing CPTED/SBD in the UK









How is CPTED delivered in the UK



- Each police force has ALO/CPDA/DOCOs.
- Traditionally warranted police, but move towards civilian role (GMP)
- Police station/local authority planning dept.
- Review planning applications, advice on crime risk, deliver SBD, influence planning policy/strategy.
- Jan 2009 347
- Nov 2014 125

CPTED/SBD – Individual elements of Design What works?

Police recorded crime









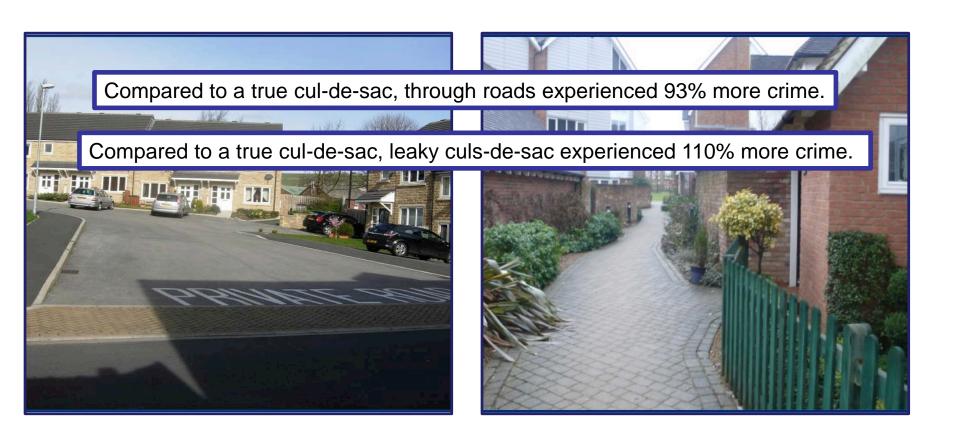
Which design features influence crime? Huddersfield

Design Features Checklist



Through movement





Road layout

University of HUDDERSFIELD



Surveillance

University of HUDDERSFIELD





European Journal on Criminal Policy and Research

March 2011, Volume 17, <u>Issue 1</u>, pp 29–54

It Looks Good, but What is it Like to Live There? Exploring the Impact of Innovative Housing Design on Crime

Authors Authors and affiliations

Rachel Armitage , Leanne Monchuk, Michelle Rogerson









CPTED/SBD – Individual elements of Design What works?

Offender decision making









What works...in the words of the offender? Huddersfield

- 22 adult prolific burglars currently serving a prison sentence (Whealston, Armley, Newhall).
- 16 photographs:

"From what you can see from the photo, can you describe what would <u>attract</u> you to this property when selecting a target for burglary"

"From what you can see from the photo, can you describe what would <u>deter</u> you (put you off) from selecting this property as a target for burglary"

The principles of CPTED

Surveillance









Secured by Design Homes



"For the majority of housing developments, it will be desirable for dwelling frontages to be open to view, so walls, fences and hedges will need to be kept low"

"Planting should not impede the opportunity for natural surveillance".

"Dwellings should be <u>positioned facing each other</u> to allow <u>neighbours</u> <u>to easily view</u> their surroundings".











Surveillance – don't like clear visibility

This is a burglar's dream house!
The hedge is high and blocks the view from the road. The gate is so high, no-one can see you and the busy road masks any noise that I make.

Open fences would put me off.

This would be a perfect target.

Passers by can't see in so
they wouldn't notice you
breaking in. The high gate and
hedges block the view so noone can see what is going on
inside.

I'd feel more
exposed
if the walls and
fences
were lower.

Surveillance – don't like the true cul-de-sac

I wouldn't target houses on a cul-de-sac because you feel trapped and it's difficult if someone challenges you.

They might say 'what are you doing?' and you say you are lost and then you have to walk back out the way you came in and they are looking at you.

If it's a cul-de-sac then it's usually one way in, one way out. You'd be stupid to do a cul-de-sac.

The principles of CPTED

Physical security









Secured by Design Homes




Physical security – Part 2 of SBD











Physical security – don't like good quality locks

Yes, I can tell by looking at the lock that it would be easy to snap.

Having mole grips is like having the key to the door!

The hinges are on the outside of that door for God's sake, it's a 3 minute job. It's a cheap arse door that one!

This lock can
easily be molegripped. You can
tell because it's
thin. The new ones
are chunkier.

If manufacturers know that we can mole grip a lock, why don't they change that lock to make it harder to break in?

I would snap the cylinder on the side door – it's a really poor design is that door.

Physical security – not deterred by burglar alarms

Good alarms like *** don't stop when you pull them off the wall.

The cheap ones do!

Physical security – attracted to excessive security

The security grille makes me think there's something worth taking.

The principles of CPTED

Through movement









Secured by Design Homes

"Whilst it is accepted that through routes will be included within development layouts, the designer must ensure that the security of the development is not compromised by excessive permeability."

"Footpaths linking culs-de- sac to one another can be particularly problematic, and in such cases the layout may need to be reconsidered."











Through movement - gives them legitimacy

Yes, this is perfect! Easy pickings. I would first walk up and down this footpath. No-one would give me a second glance. Even if I was a tramp walking up and down I wouldn't look out of place — it's a footpath, no-one can question you.

If I was in there and the police came I would be boxed in and wouldn't have an excuse for being in there. I couldn't say 'I'm just walking home Officer'

Through movement – allows them to evade police

The appeal of a footpath is that you know how you are getting in and how you escape

Having ginnels on an estate is great, cos you know the area better than the police, you'll easily lose them. You know the routes!

Those ginnels and footpaths are more or less an escape route.

Burglars like footpaths, it makes it easy as the police can't get there easily

Through movement - don't have to retrace their steps

On a cul-de-sac, you have to walk back out the way you came in.

If it's a cul-de-sac it's usually one way in, one way out.
You'd be stupid to do a cul-de-sac.

I wouldn't go further into the cul-de-sac. There is no reason to be on a cul-de-sac unless you live there. You aren't going anywhere so you are a stranger. If it's a through road you can just keep walking through.

The principles of CPTED

Defensible space









Secured by Design Homes


"Where it is desirable to limit access/use to residents and their legitimate visitors, features such as <u>rumble strips</u>, <u>change of road surface (by colour or texture)</u>, <u>pillars</u>, <u>brick piers or narrowing of the carriageway</u> may be used".











Defensible space – don't like feeling that everyone knows each pothser.D

If a burglar had anything about them they'd know that all the people that live in those houses know each other and would be chatting to each other.

I wouldn't go up this street it's far too open.

People living here will have a bee in their bonnet. This is a private road for private people. I would feel awkward here. It's all about the bluff and I couldn't pull it off here.

Everyone that lives there will be focused on the entrance and what goes on. They'll all know each other, keep an eye out for each other, give the key to the coal man – that sort of thing.

But.....


Implementation of Defensible Space The concept of Management/Maintenance











Defensible space – 'private road'

University of HUDDERSFIELD

The 'private road'
just means they
have something to
protect, so
something to steal.

'Private Road' tells me they've bought their house – it's not council. The word 'private' makes me think it's an exclusive area and they have more money.
That would attract me.


'Private road'
suggests this
isn't council
housing so won't
be on benefits.

I'd think 'private road' means they've got coin.

It's a 'Private Road', this tells me they've bought houses, no council ones.

'Private Road' means they all bought their houses. You don't get rented properties on a Private Road do you.





Management and maintenance

University of HUDDERSFIELD

No, it doesn't look worth breaking into as there would be nothing to take.

No, it's too scruffy there is nothing worth taking.

No, I wouldn't burgle this house. I would try and offer them help! Phone the council and get them some support!

They are scruffy b@stards they aren't going to have owt.
Look at the state of that garden.

No – I wouldn't be in that area burgling. I'd go in with nothing and come out with nothing. Those gardens are dirty and horrible, that'd put me off – you want a nice tidy garden, if you mow your lawn, you care for your house and will have nice things.

No, they would have nothing to steal.

They look methed out.

I wouldn't go there.

If the house is well looked after, it tells me they've got money!



"Why my house?" – Exploring the influence of residential housing design on burglar decision making.

Armitage, Rachel and Joyce, Chris (2016) "Why my house?" – Exploring the influence of residential housing design on burglar decision making. In: Rebuilding Crime Prevention through Environmental Design (CPTED. Routledge, Oxford, UK. (In Press)





Inspiring tomorrow's professionals

Help

Search Browse

Author Corner









Evaluating the effectiveness of SBD Does it work?







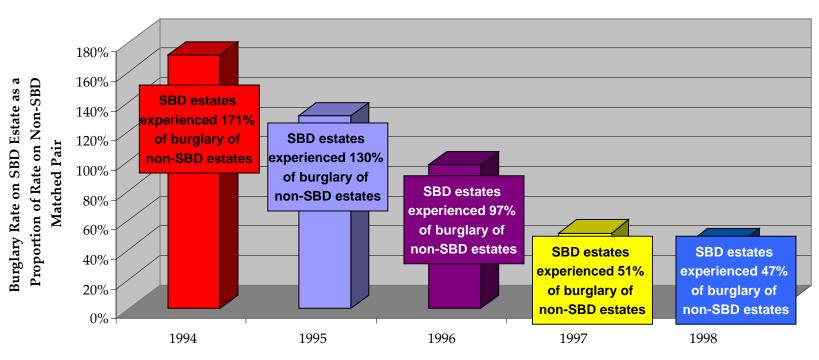


Evaluating Secured by Design (as a scheme)

University of HUDDERSFIELD

Evaluation	Key findings	Issue/problem
Armitage 2000	-55% reduction in crime (refurbs) -Burglary 71% higher NSBD -Total crime 34% higher NSBD -Self reported burglary 8.4% (NSBD), 2.9% (SBD)	Sample built 1994- 1998
Pascoe 1999	Burglary 31% higher NSBD	Sample built pre- 1999
Brown 1999	SBD 40% fewer burglaries/vehicle crime	Sample built pre- 1999
Teedon and Reid 2009	SBD total housebreaking fell 61% NSBD fell 21%	Just Part 2 (windows and doors)

SBD as an Evolving Standard



Year Estate was Built









Evaluation of Secured by Design in West Yorkshire

Armitage and Monchuk (2009)

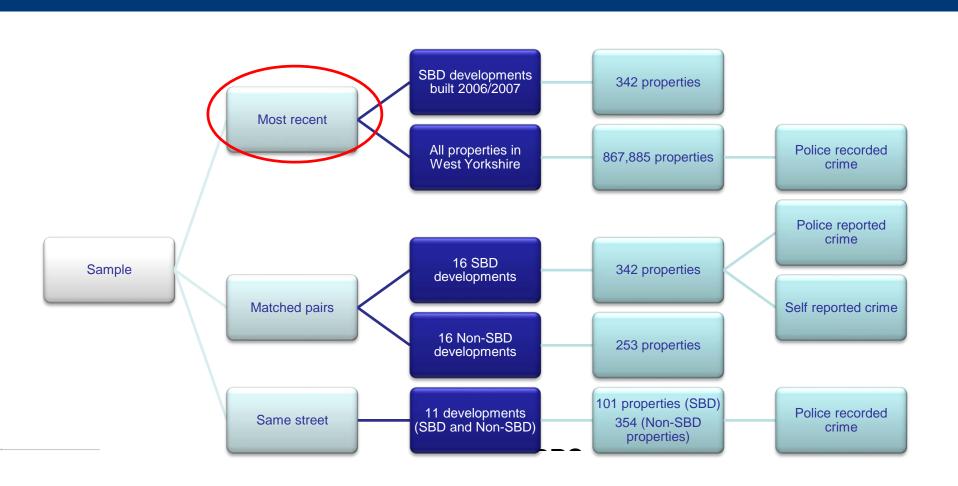








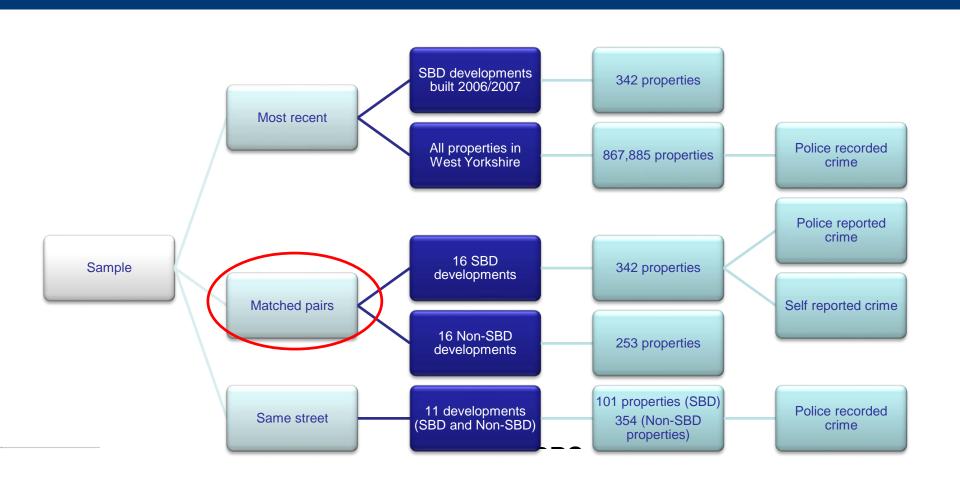
Secured by Design in West Yorkshire (2009) HUDDERSFIELD



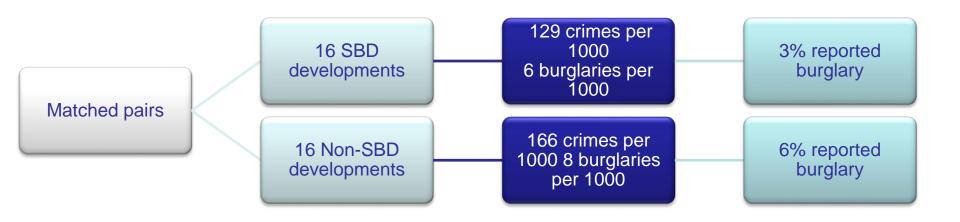
Secured by Design in West Yorkshire (2009) HUDDERSFIELD



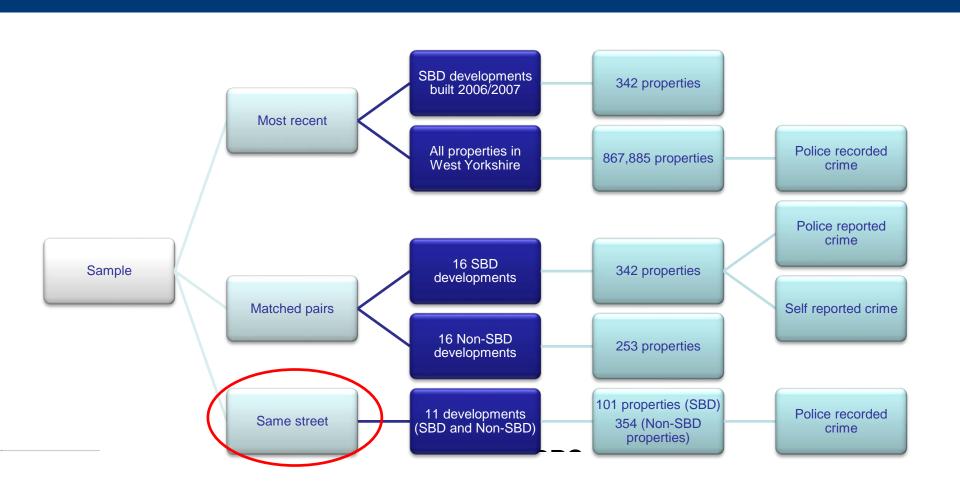
Secured by Design in West Yorkshire (2009) Huddensfield



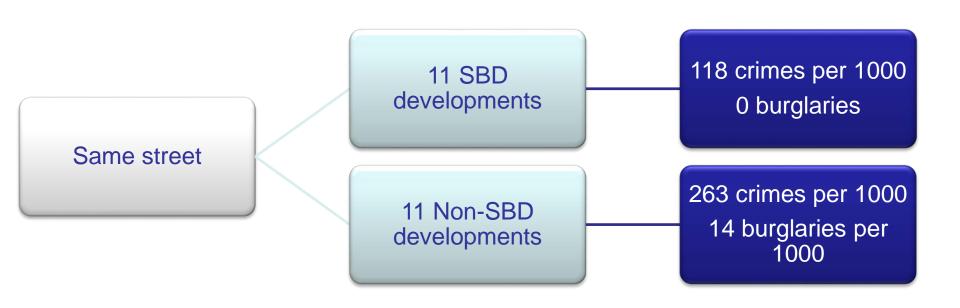
Secured by Design in West Yorkshire (2009) Huddensfield



Secured by Design in West Yorkshire (2009) HUDDERSFIELD



Secured by Design in West Yorkshire (2009) Huddensfield





Sear

Tell us about your experience on SpringerLink and you could win a MacBook Pro. Take survey.



Security Journal

October 2011, Volume 24, <u>Issue 4</u>, pp 320–343

Sustaining the crime reduction impact of designing out crime: Re-evaluating the Secured by Design scheme 10 years on

Authors

Authors and affiliations

Rachel Armitage , Leanne Monchuk



Restricted to Repository staff only Download (6MB)









Inspiring tomorrow's professionals

Issues/problems to consider



Evaluation:

- 1. CI
- 2. SE
- 3. Re
- As a
- 1. AI
- 2. Ri

It's not sexy. You don't go there on a blue light.

It's not going to get you a promotion between Inspector and Chief Inspector so they are not interested in it.

ected?

3. Commitment from senior management....











Thank-you

r.a.armitage@hud.ac.uk



@DrRArmitage







