

University of Huddersfield Repository

Wang, R., Gu, Fengshou and Ball, Andrew

Energy recovery system optimisation in automotives

Original Citation

Wang, R., Gu, Fengshou and Ball, Andrew (2012) Energy recovery system optimisation in automotives. In: Proceedings of The Queen's Diamond Jubilee Computing and Engineering Annual Researchers' Conference 2012: CEARC'12. University of Huddersfield, Huddersfield, p. 161. ISBN 978-1-86218-106-9

This version is available at http://eprints.hud.ac.uk/id/eprint/13498/

The University Repository is a digital collection of the research output of the University, available on Open Access. Copyright and Moral Rights for the items on this site are retained by the individual author and/or other copyright owners. Users may access full items free of charge; copies of full text items generally can be reproduced, displayed or performed and given to third parties in any format or medium for personal research or study, educational or not-for-profit purposes without prior permission or charge, provided:

- The authors, title and full bibliographic details is credited in any copy;
- A hyperlink and/or URL is included for the original metadata page; and
- The content is not changed in any way.

For more information, including our policy and submission procedure, please contact the Repository Team at: E.mailbox@hud.ac.uk.

http://eprints.hud.ac.uk/

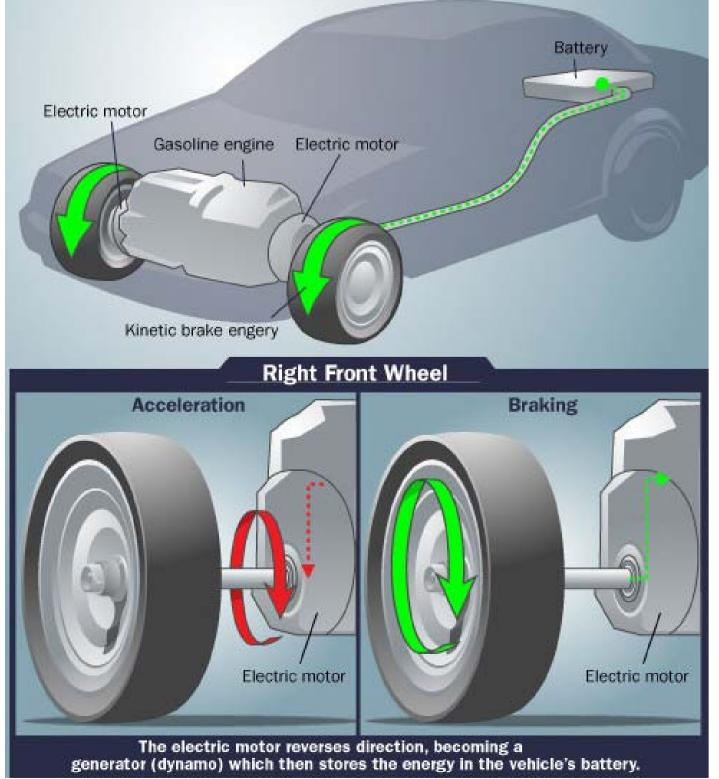
Background of Research

To limit the associated increase in fuel consumption and exhaust emissions, smart strategies for the generation, storage/retrieval, distribution, and consumption of electric power will be used in automotives. Research on energy recovery systems for modern vehicles complement and supply the vehicular electric power system to reduce the fuel use and emissions, by generating and storing electrical energy only at the most suitable moments and subsystems.

Aim of Research

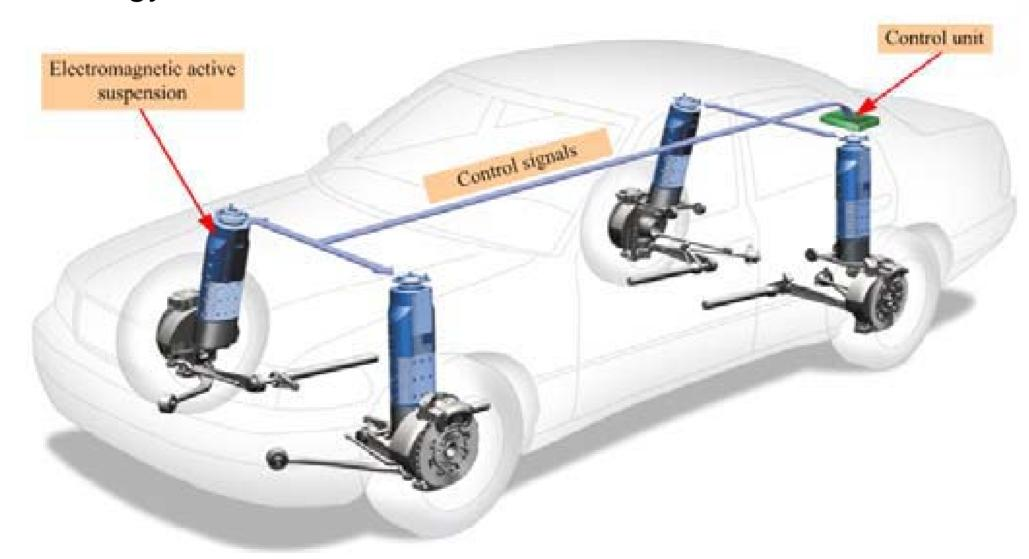
The aim of this research is to develop and optimise energy recovery systems in automotives. Especially, the focus will be on systems to recovery energy from braking and vibration processes in which the energy density is high.

Energy Recovery Systems 1. Regenerative braking system



A regenerative braking system is to recover energy as the vehicle slow down or stop by depressing the brake pedal and convert vehicular kinetic energy into electricity and to recharge the vehicle's batteries.

3. Suspension energy recovery system Energy recovery suspension can achieve damping function and energy recovery by changing the damper vibration produced by road roughness into electrical energy.



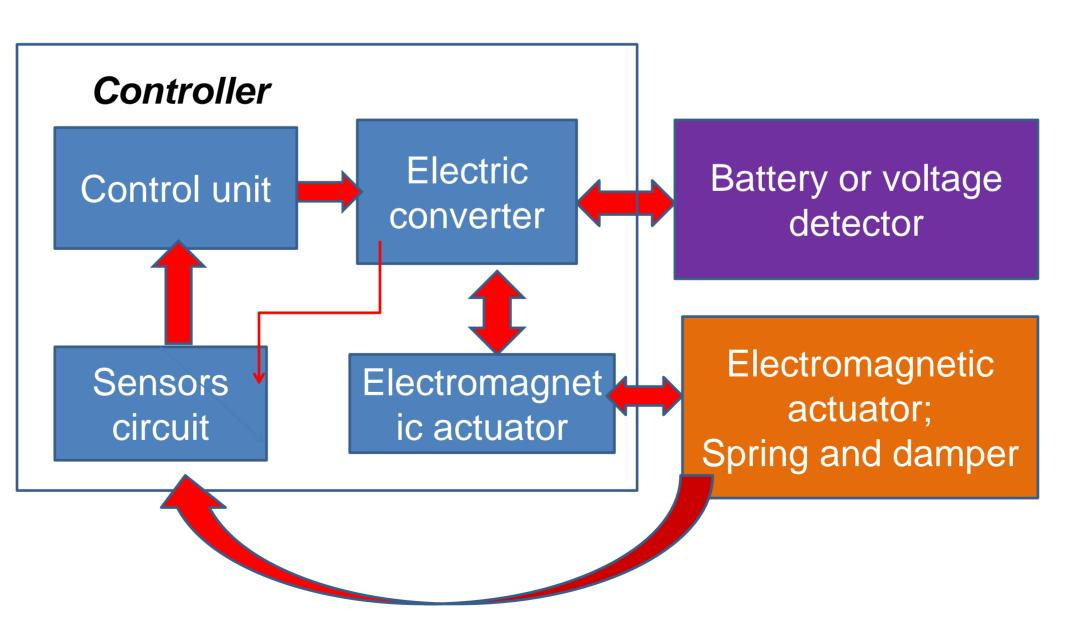


Figure 1. The basic principle of regenerative braking

Energy Recovery System Optimisation In Automotives

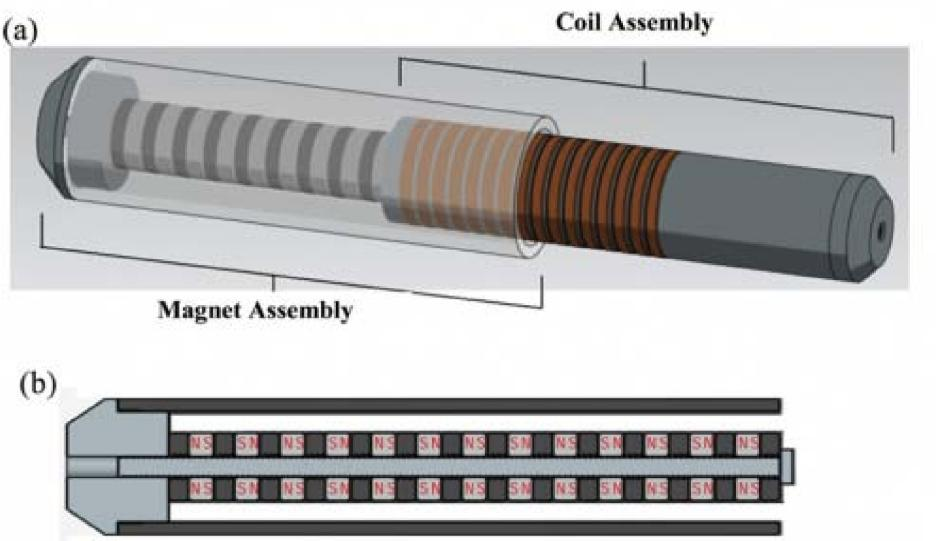
Ruichen Wang 1stYear PhD, Supervisor: Dr. F. Gu and Prof. A. Ball The University of Huddersfield, Queensgate, Huddersfield HD1 3DH, UK

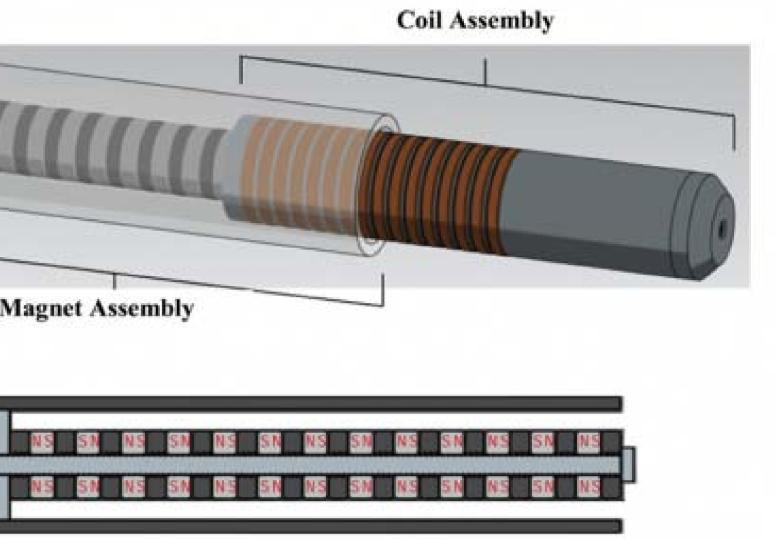
2. Exhaust energy recovery system

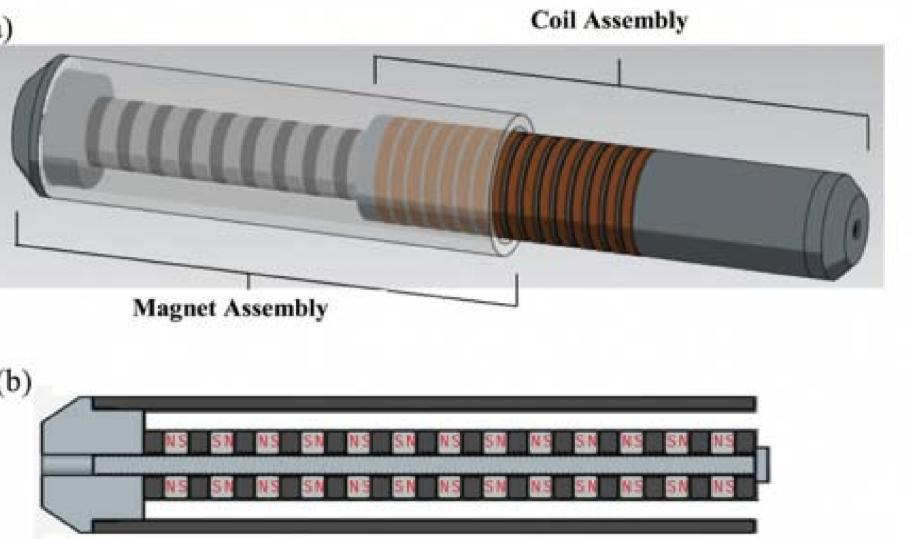
The exhaust recovery is recycled heat from vehicular exhaust system.

Figure 2. The diagram of electromagnetic active suspension.

Regenerative Shock Absorber







magnet assembly.

functions.

Future Work

Design new mechanisms in both braking and suspension systems for maximising energy recovery. Improve the energy density and efficiency by taking the harvesting electrical circuit and the harvester output resistance into account. Combine with vibration harvesting energy techniques, electromagnetic to improve the energy recovery test rig facility.

Figure 3. Block diagram of control for an electromagnetic suspension

University of HUDDERSFIELD

Figure 4. (a) Diagram of the linear electromagnetic shock absorber and (b) the cross section of the

The regenerative shock absorber is in the configuration of a linear generator, as shown in figure 1(a).The magnets are arranged with like-poles of adjacent magnets facing each other to redirect the magnetic flux in the radial direction, as seen in figure 1(b). The energy harvester is modelled as a linear induction generator that incorporates shock absorber