



University of **HUDDERSFIELD**

University of Huddersfield Repository

Zhang, Xiangchao, Jiang, Xiang and Scott, Paul J.

Minimum Zone Evaluation of the Form Errors of Quadric Surfaces

Original Citation

Zhang, Xiangchao, Jiang, Xiang and Scott, Paul J. (2011) Minimum Zone Evaluation of the Form Errors of Quadric Surfaces. *Precision Engineering*, 35 (2). pp. 383-389. ISSN 0141-6359

This version is available at <http://eprints.hud.ac.uk/id/eprint/9183/>

The University Repository is a digital collection of the research output of the University, available on Open Access. Copyright and Moral Rights for the items on this site are retained by the individual author and/or other copyright owners. Users may access full items free of charge; copies of full text items generally can be reproduced, displayed or performed and given to third parties in any format or medium for personal research or study, educational or not-for-profit purposes without prior permission or charge, provided:

- The authors, title and full bibliographic details is credited in any copy;
- A hyperlink and/or URL is included for the original metadata page; and
- The content is not changed in any way.

For more information, including our policy and submission procedure, please contact the Repository Team at: E.mailbox@hud.ac.uk.

<http://eprints.hud.ac.uk/>



University of **HUDDERSFIELD**

University of Huddersfield Repository

UNSPECIFIED

UNSPECIFIED

Original Citation

UNSPECIFIED UNSPECIFIED

This version is available at <http://eprints.hud.ac.uk/9183/>

The University Repository is a digital collection of the research output of the University, available on Open Access. Copyright and Moral Rights for the items on this site are retained by the individual author and/or other copyright owners. Users may access full items free of charge; copies of full text items generally can be reproduced, displayed or performed and given to third parties in any format or medium for personal research or study, educational or not-for-profit purposes without prior permission or charge, provided:

- The authors, title and full bibliographic details is credited in any copy;
- A hyperlink and/or URL is included for the original metadata page; and
- The content is not changed in any way.

For more information, including our policy and submission procedure, please contact the Repository Team at: E.mailbox@hud.ac.uk.

<http://eprints.hud.ac.uk/>

Freeform surface filtering using the diffusion equation

BY X. JIANG, P. COOPER AND P. J. SCOTT

*Centre for Precision Technologies, School of Computing and Engineering,
University of Huddersfield, Huddersfield HD1 3DH, UK*

The measurement of texture for geometric surfaces is well established for surfaces that are of a planar (Euclidean) nature. Gaussian filtering is the fundamental base for scale-limited surfaces used in surface texture but cannot be applied to non-Euclidean surfaces without distortion of the results. A link exists between Gaussian filtering and solutions of the partial differential equation that models linear isotropic diffusion. In particular, an analytical solution of this diffusion equation over a planar region at a time t is given by the continuous convolution of the initial distribution of the diffused quantity with a Gaussian function of standard deviation $\sigma = \sqrt{2t}$. A practical implementation of the standard Gaussian filter on sampled data can be viewed as a discretization of this process. On a non-Euclidean surface, the diffusion equation is formulated by using the Laplace-Beltrami operator. Using this generalisation, a method of Gaussian filtering for freeform surface data is proposed by solving the diffusion equation for approximation residuals defined on a freeform least-squares approximation of the measurement surface data. Results of the application of these methods to simulated and experimental data are presented.

Keywords: Surface Metrology, Freeform Surfaces, Diffusion Filtering, Gaussian Scale Space

1. Introduction

Surfaces provide the functional interface through which all advanced and emerging products operate at the most fundamental level. In all cases, functional performance depends on our ability to assess the quality of the surface topography/geometry. During the last decade, measurement of texture for geometrical surfaces is mature for "planar" (Euclidean) surfaces; that is to say for surfaces that can be defined by a single height value for each point in a plane. Characterization of surface texture over a planar area is well established (Jiang *et al.* 2007a,b; ISO/FDIS 25178-2:2010). Filtering techniques for "planar" (Euclidean) surfaces based on Gaussian, spline and wavelet techniques have been comprehensively investigated during the last decade (Jiang *et al.* 2007a,b; ISO/TS 16610 series:2010). Gaussian filtering is the standardised base for scale-limited surfaces used in surface texture (ISO 11562:1996; ISO/FDIS 16610-21:2010; ISO/CD 16610-61:2010; ISO/FDIS 25178-2:2010). However, with the development of science and technology, the current industry has grown from one based on skills and manual labour to one based on design and manufacture of advanced products. For example, in the optics industry, the high-added-value product spectrum has shifted to design and fabrication of freeform optical elements and micro-structured optical surfaces which are critical components

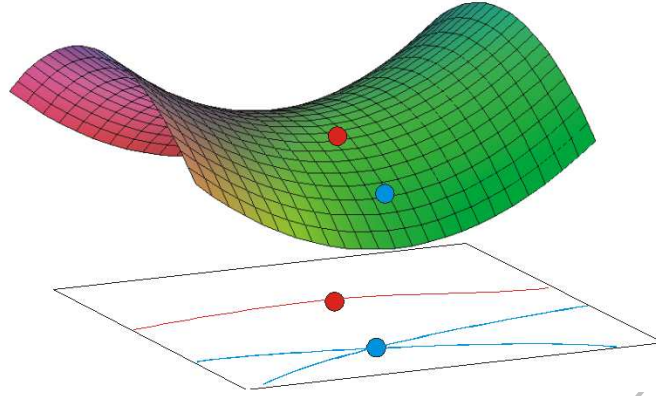


Figure 1. Distortion of surface characterisation techniques for non-Euclidean geometry

in photonics, telecommunications, laser printers, scanners, displays and broadband optical fibre connectors. Unlike conventional surfaces, the surfaces of these advanced components have no axes of rotation and no translational symmetry and in the future could have almost any designed shape. Surfaces that have no rotational or translational symmetry have been termed freeform surfaces (Clayor *et al.* 2004; Jiang *et al.* 2007b); in particular, they mostly require sub-micrometer form accuracy and sub nano-meter surface texture.

Characterisation of surface texture on such complex freeform geometries at micro-nano scale is proving very challenging. Apart from the problem of best fitting the nominal geometry to the measured surface and subsequent calculation of the residual surface, there is a problem of how to decompose the residual surface into different scale-limited surface components (if we take a traditional approach, this means how to separate residual surface into roughness, waviness components). In the Euclidean case, given a line and a point, there exists only one line through that point such that it is parallel to the first line. This is known as the parallel postulate and is one of the many equivalent definitions of Euclid's fifth postulate. However, for a freeform surface measured by a lattice method, there can be many (or no) geodesics through a point that are parallel to another (i.e. Non-Euclidean Geometry). This property is illustrated in figure 1. However, a freeform surface can not transform to a plane which retains both orthogonality and scale. Therefore, current surface characterisation techniques (defined on Euclidean geometries) are distorted.

In this paper, we provide an initial investigation, which uses a specific partial differential equation (that has solutions theoretically linked to linear Gaussian filtering) to filter data. In Euclidean geometries, this method is equivalent to linear Gaussian filtering, but it is possible to utilise the theory of differential geometry to solve the PDE on a non-Euclidean surfaces. This theoretically provides a tool for performing "Gaussian filtering" on a surface that is appropriate for and dependent on the geometry of that surface and should yield results that are free of distortion.

2. Euclidean surfaces

In surface metrology nominal surfaces are regarded mathematically as a continuous function that defines a height value over a planar domain of interest. Formally, if the domain of interest is denoted by $A \subset \mathbb{R}^2$ then the surface height is given by the function $g : A \rightarrow \mathbb{R}$, and the continuous surface is described by the graph of g which is the set

$$\{(u^1, u^2, g(u^1, u^2)) : (u^1, u^2) \in A\} \subset \mathbb{R}^3. \quad (2.1)$$

As the domain of g is Euclidean, well established methods for analysing the surface data are available (Fourier analysis, wavelet decomposition, linear filtering). The Euclidean nature of such surfaces means that these analytical techniques can be applied to the data without need for theoretical consideration of the effects of curvature.

3. Freeform surfaces

Many types of simple surfaces (such as planes, spheres, or cylinders) can be described by a simple equation. For more complex surfaces, such as those without rotational and translational symmetry, it may not be possible to obtain a simple formula to describe them adequately. Such types of surface are referred to as *freeform*. Although it is possible to obtain an approximate functional representation of freeform surfaces by fitting approximations to a set of discrete measurements taken from the surface, from a point of freeform design and manufacture view, the popular choices of approximation form for this purpose are parametric surfaces such as B-spline and Non-uniform Rational B-Spline (NURBS) surfaces (Piegl & Tiller 1997; Jiang *et al.* 2010).

As parametric surfaces are referred to a great deal in later sections, some notation is required. A general parametric surface is denoted by $\mathcal{M} \subset \mathbb{R}^3$ and is parametrized by a function $\mathbf{x} : U \rightarrow \mathbb{R}^3$ such that

$$\mathcal{M} = \{\mathbf{x}(u^1, u^2) \in \mathbb{R}^3 : (u^1, u^2) \in U\}, \quad (3.1)$$

where $U \subset \mathbb{R}^2$ is the parameter space. Up to now, the filtration of surface metrology data has been performed using a variety of techniques including Wavelets and Gaussian filters. These techniques assume that the underlying geometry of the surface portion being analysed is planar and therefore exhibits no curvature. In the case of measurements from freeform surfaces, this assumption is no longer valid, and applying the same filters to such data will result in distortion as a result of the curvature. In particular, band pass filters based on Fourier analysis that are valid for Euclidean geometries are no longer immediately applicable on geometries that are not Euclidean. If progress is to be made in the area of filtering freeform surface measurement data, techniques that yield reliable and valid results for non-Euclidean geometries are required.

4. Linear Gaussian filters

The linear areal Gaussian filter is the standard method for analysing measurement data of surface texture for nominal planar surfaces. Linear areal filters have an

associated weighting function $s(x, y)$, which in the case of the areal Gaussian filter is given by

$$s(x, y) = \frac{1}{\alpha^2 \lambda_c^2} \exp \left[-\frac{\pi}{\alpha^2} \left(\frac{x^2 + y^2}{\lambda_c^2} \right) \right], \quad (4.1)$$

where x and y are the distances from the centre (maximum) of the weighting function in the x and y directions respectively. λ_c is the cut-off wavelength, and α is given by

$$\alpha = \sqrt{\frac{\ln 2}{\pi}} \approx 0.4697. \quad (4.2)$$

The value of alpha is chosen to provide 50 percent transmission characteristic at the cut-off wavelength λ_c . The filter is applied by performing a discrete convolution with the surface data and discrete values sampled from the weight function $s(x, y)$. Repeated application of the Gaussian filter using an increasing sequence of standard deviation parameters yields a set of increasingly smooth representations of the initial data, known as the *Gaussian Scale Space* (Witkin 1983). This provides a means of analysing data at a number of increasingly coarse resolutions.

5. Diffusion filtering and relationship with Gaussian filters

(a) The diffusion equation

Diffusion equations are used to model changes in concentration of a quantity of interest inside a specified region with respect to spatial and temporal variables. If the value of the quantity of interest at a particular point in space and time is described by a continuous function $f : V \times \mathbb{R}^+ \rightarrow \mathbb{R}$ (where $V \in \mathbb{R}^3$ denotes the volume of interest), then the evolution of this quantity is described by the partial differential equation

$$\frac{\partial f}{\partial t} - \Delta f = 0, \quad (5.1)$$

where Δ denotes the Laplacian operator with respect to the spatial variables. Equation (5.1) is more commonly known as the *heat equation* and is a special case of the more general anisotropic diffusion equation (Wieckart 1998). As mentioned in §2, a general continuous surface defined over a planar domain can be represented by equation (2.1). This is the graph of a function $g : A \rightarrow \mathbb{R}$ where $A \subset \mathbb{R}^2$.

If a boundary condition of the form $f(x, y, 0) = g(x, y)$ is imposed on the diffusion equation (5.1), it is known that its solution $f(x, y, t)$ at time t is given by a continuous convolution of the function $g(x, y)$ with a Gaussian function of standard deviation $\sigma = \sqrt{2t}$. The analytical solution of the diffusion equation is expressed as a continuous convolution, but in general practice, a measured surface is in a discrete format and the function values to be diffused are discretely sampled. In the discrete setting, a common approach is to approximate the convolution process by performing a discrete convolution using sampled values from the Gaussian kernel (Wieckart 1998). Furthermore, performing diffusion filtering on a freeform surface can be achieved by generalising equation (5.1) to non-Euclidean manifolds with the use of the Laplace-Beltrami operator (Bajaj & Xu 2003; Clarenz *et al.* 2000; Desbrun *et al.* 1999).

(b) *The relationship between the diffusion time parameter and the Gaussian cut-off wavelength*

The relationship between the time parameter t of the diffusion process and the standard deviation σ of the equivalent Gaussian function is given by $\sigma = \sqrt{2t}$. From this relationship and the definition of the areal Gaussian weighting function (4.1), the required value of σ can be calculated for a given cut-off wavelength λ_c according to

$$\lambda_c = \pi\sigma\sqrt{\frac{2}{\ln 2}} \approx 5.3364\sigma. \quad (5.2)$$

From this relationship, the appropriate diffusion time parameter t is given by

$$t \approx 0.0176\lambda_c^2. \quad (5.3)$$

In the Euclidean case, the cut-off wavelength provides a 50 percent transmission characteristic of a sine wave. In the case of freeform surfaces, since there is currently no clear definition of the equivalent to a sine wave on a freeform surface, this interpretation requires further exploratory research. It is sensible though to interpret the value of λ_c as a nesting index for data smoothing until a fully developed interpretation is available.

6. The Laplace-Beltrami Operator

The Laplace-Beltrami operator is the generalisation of the Laplacian operator to functions defined on surfaces, or more generally Riemannian manifolds. When the manifold in question is Euclidean space, the Laplace-Beltrami operator simplifies to the standard Laplacian operator. Although the definitions apply to general manifolds, for areal surface filtering, it is two-dimensional manifolds embedded in \mathbb{R}^3 that are of interest, particularly parametric surfaces such as NURBS surfaces. In order to define the Laplace-Beltrami operator, some basic definitions from differential geometry are required. To allow a more compact description partial derivatives are denoted by

$$\mathbf{x}_{u^i} = \frac{\partial \mathbf{x}}{\partial u^i}, \quad \mathbf{x}_{u^i u^j} = \frac{\partial^2 \mathbf{x}}{\partial u^i \partial u^j}, \quad (6.1)$$

where $i = 1, 2$, $j = 1, 2$, $u^1 = u$ and $u^2 = v$. Then using the notation introduced in equation (3.1), consider a parametric surface $\mathcal{M} \subset \mathbb{R}^3$ and a function $f : \mathcal{M} \rightarrow \mathbb{R}$ such that $f \in C^1(\mathcal{M})$. The tangent vectors at a point $p \in \mathcal{M}$ are given by \mathbf{x}_{u^1} and \mathbf{x}_{u^2} , from which the surface normal \mathbf{n} at p can be evaluated as

$$\mathbf{n} = \frac{(\mathbf{x}_{u^1} \times \mathbf{x}_{u^2})}{\|\mathbf{x}_{u^1} \times \mathbf{x}_{u^2}\|}, \quad (6.2)$$

using the Euclidean norm $\|\cdot\|$ and vector product \times . The first fundamental form of \mathcal{M} is denoted by the matrix $G \in \mathbb{R}^{2 \times 2}$ and its components are given by

$$G_{ij} = \langle \mathbf{x}_{u^i}, \mathbf{x}_{u^j} \rangle, \quad (6.3)$$

where $i, j = 1, 2$, and the inner product $\langle \cdot, \cdot \rangle$ is the usual Euclidean scalar product. We can now define the *tangential gradient operator* $\nabla_{\mathcal{M}}$ acting on a function $f \in C^1(\mathcal{M})$ by

$$\nabla_{\mathcal{M}} f = [\mathbf{x}_{u^1}, \mathbf{x}_{u^2}] G^{-1} [f_{u^1}, f_{u^2}]^T \in \mathbb{R}^3, \quad (6.4)$$

and the *tangential divergence operator* $\text{div}_{\mathcal{M}}$ acting on a C^1 continuous vector field \mathbf{r} on \mathcal{M} by

$$\text{div}_{\mathcal{M}}(\mathbf{r}) = \frac{1}{\sqrt{\det(G)}} \left[\frac{\partial}{\partial u^1}, \frac{\partial}{\partial u^2} \right] \left[\sqrt{\det(G)} G^{-1} [\mathbf{x}_{u^1}, \mathbf{x}_{u^2}]^T \mathbf{r} \right]. \quad (6.5)$$

The Laplacian operator on \mathcal{M} denoted by $\Delta_{\mathcal{M}}$ is then defined as (do Carmo 1993)

$$\Delta_{\mathcal{M}} f = \text{div}_{\mathcal{M}}(\nabla_{\mathcal{M}} f), \quad (6.6)$$

which can be represented explicitly in terms of coordinates by

$$\Delta_{\mathcal{M}} f = \frac{1}{\sqrt{\det(G)}} \left[\frac{\partial}{\partial u^1}, \frac{\partial}{\partial u^2} \right] \left[\sqrt{\det(G)} G^{-1} [f_{u^1}, f_{u^2}]^T \right]. \quad (6.7)$$

With equation (6.6) we can now model the isotropic diffusion of a quantity described by a function f defined over the surface \mathcal{M} as

$$\frac{\partial f}{\partial t} - \Delta_{\mathcal{M}} f = 0. \quad (6.8)$$

7. Mean Curvature motion

For any point $p \in \mathcal{M}$ on the surface, it is well known from the theory of differential geometry (do Carmo 1993) that the Laplace-Beltrami operator is related to the mean curvature according to

$$\Delta_{\mathcal{M}} p = -2H(p)\mathbf{n}, \quad (7.1)$$

where $H(p)$ and \mathbf{n} are respectively the mean curvature and surface normal vector at p . This can be also be thought of as applying the Laplace-Beltrami operator to the identity function on the surface \mathcal{M} . Substituting this relationship into the diffusion equation (5.1) then leads to

$$\frac{\partial p}{\partial t} = -2H(p)\mathbf{n}, \quad (7.2)$$

which is commonly referred to *Mean Curvature Motion* or *Geometric Diffusion*. Equation (7.2) essentially describes evolution of a continuous surface with a velocity normal to the surface at each point and having magnitude equal to the mean curvature. In the discrete setting where data takes the form of a mesh, solving the diffusion equation at increasing time steps will result in a sequence of increasingly smoothed surface meshes. Thus mean curvature motion is seen to be the application of the diffusion process to the geometry itself, rather than the diffusion of function values defined over the geometry.

One of the shortcomings of using diffusion filtering in its basic form (7.2) for surface texture purposes is that it has a tendency to smooth out sharp edges as well as the general noise. Perona and Malik (Perona & Malik 1987) proposed a method to overcome this by introducing nonlinearity into (5.1) in the form of a diffusivity function. The diffusivity function is usually chosen to yield very small values for

regions that have large differences between local surface height values. The diffusivity function acts like a weight function for the diffusion process, with the result that diffusion is reduced in the vicinity of edges, while general noisy regions are smoothed normally.

Another development is the application of anisotropic diffusion. This allows the diffusion to be direction dependent via the introduction of a diffusivity tensor (Wieckert 1998).

8. Discrete differential geometry

In general, for most practical applications the geometry we are looking to diffuse takes the form of a 3D polygon mesh formed from discrete data points. In such cases there are a number numerical methods available for approximating both the Laplace-Beltrami operator, and solutions of the diffusion equation at discrete time values. This is particularly true when the polygon mesh is comprised of triangles.

(a) Discrete Laplace-Beltrami operators

Most discrete approximations to the Laplace-Beltrami operator involve triangular meshes, although Liu *et al.* (2008) describes a method for use with quadrilateral meshes. We confine our interest to the triangular mesh approximations proposed by Meyer *et al.* (2000) and by Desbrun *et al.* (1999), mainly due to the study of Xu (2004) who establishes the convergence of these schemes when the surface triangulation in parameter space satisfies certain criteria (described later). Some notation required for the description of discrete Laplace-Beltrami approximations is now introduced. This notation is consistent with that of Xu and Meyer.

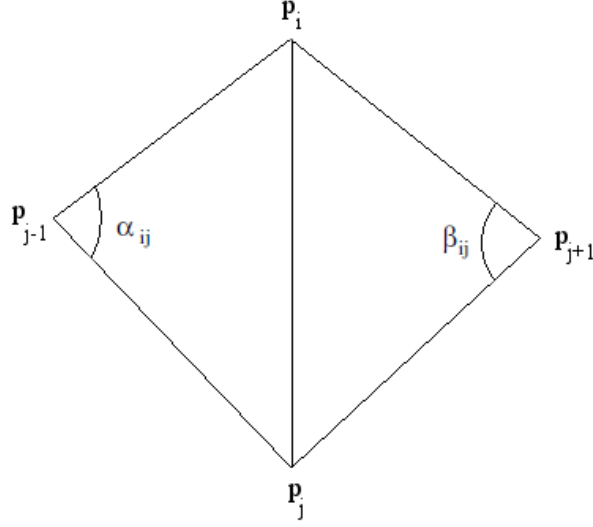
A triangular mesh M is considered to be comprised of N measured data points $p_i \in \mathbb{R}^3$ that provide a discrete approximation of a continuous but unknown underlying surface \mathcal{M} . Edges are defined as straight line segments joining two neighbouring vertices p_i and p_j and are denoted by $[p_i, p_j]$. Triangles are denoted by $[p_i, p_j, p_k]$ where p_i, p_j, p_k are the vertices of the triangle. $N(i)$ is the set of all points p_j that are vertices of triangles containing p_i (members of $N(i)$ are called one-ring neighbours of p_i). The cardinality of the set $N(i)$ is referred to as the *valence* of vertex p_i . Using this notation, the Desbrun and Meyer approximations for the Laplace-Beltrami operator applied to a function $f : \mathcal{M} \rightarrow \mathbb{R}$ are respectively given by

$$\Delta_M f(p_i) = \frac{3}{2A(p_i)} \sum_{j \in N(i)} (\cot \alpha_{ij} + \cot \beta_{ij})(f(p_j) - f(p_i)), \quad (8.1)$$

and

$$\Delta_M f(p_i) = \frac{1}{2A_M(p_i)} \sum_{j \in N(i)} (\cot \alpha_{ij} + \cot \beta_{ij})(f(p_j) - f(p_i)). \quad (8.2)$$

Here $A(p_i)$ is the area of all triangles that contain vertex p_i and the angles α_{ij} and β_{ij} are the two angles opposing the edge p_i, p_j of the 2 triangles that share edge p_i, p_j . $A_M(p_i)$ is the area of the region formed by joining the circumcentres of all triangles containing vertex p_i . In cases where a triangle is obtuse, the mid point of the edge opposite the obtuse angle is used instead of the circumcentre (Meyer *et al.* 2000). Figure 2 provides a visual representation of the angles α_{ij} and β_{ij} .

Figure 2. The angles α_{ij} and β_{ij} (b) *Criteria for convergence*

Xu (2004) has shown that The Meyer (8.2) and Desbrun (8.1) approximations are shown to converge to the Laplace-Beltrami operator at a point, subject to certain conditions on the positioning of each point and its one-ring neighbours in parameter space. The convergence is defined in the sense that the theoretical Laplace-Beltrami operator is the limiting value of these approximations calculated on increasingly fine subdivisions of the initial triangular mesh. The first condition for convergence is that the vertex for which we are calculating the approximation has a valence of 6. The second condition is that in parameter space, each vertex and its one-ring neighbours form a sheared hexagon. Formally, if the calculation point $p_c \in \mathbb{R}^3$ has 6 one-ring neighbours $p_i \in \mathbb{R}^3, i = 1, \dots, 6$ each with corresponding parameter values q_c, q_1, \dots, q_6 where $q_c = (u_{q_c}^1, u_{q_c}^2)$, $q_i = (u_{q_i}^1, u_{q_i}^2)$ such that $p_c = \mathbf{x}(q_c)$, $p_i = \mathbf{x}(q_i) \in \mathcal{M}$, then convergence will occur if

$$q_i = q_{i+1} + q_{i-1} - q_c, \quad i = 1, \dots, 6, \quad (8.3)$$

where index arithmetic is performed modulo 6. The proofs of convergence hold for the mean curvature $H(p)$ values as well as for the Laplace-Beltrami operator of a function $f : \mathcal{M} \rightarrow \mathbb{R}$. Further details and proofs of the convergence for these approximations can be found in Xu (2004).

(c) *Numerical solutions of the diffusion equation*

To solve the diffusion equation at a point in time, we have used the semi-implicit Euler scheme as described by Desbrun *et al.* (1999). Assuming that the surface is evolving in time, we denote the matrix of surface points at time t by $P^{(t)} \in \mathbb{R}^{N \times 3}$. Row i of this matrix contains the space coordinates of vertex p_i . For a time step

of δt from an initial time t_0 , we approximate the time derivative using a finite difference

$$\frac{\partial P}{\partial t} \approx \frac{P^{(t_0+\delta t)} - P^{(t_0)}}{\delta t}. \quad (8.4)$$

Now the location of the surface points as a result of the diffusion process (5.1) has an approximate solution $P^{(t+\delta t)}$ at time $t + \delta t$ given by the linear system

$$P^{(t)} = (I - \delta t \Delta) P^{(t+\delta t)}. \quad (8.5)$$

The matrix $\Delta \in \mathbb{R}^{N \times N}$ represents the discrete approximation of the Laplace-Beltrami operator using either (8.2) or (8.1). For the Meyer *et al.* approximation (8.2), Δ has element i, j given by

$$\Delta_{ij} = \begin{cases} \sum_{l \in N_1(i)} \frac{1}{2A_M(p_i)} (\cot \alpha_{il} + \cot \beta_{il}) & i = j \\ -\frac{1}{2A_M(p_i)} (\cot \alpha_{ij} + \cot \beta_{ij}) & j \in N(i), i \in N(j) \\ 0 & i \notin N(j) \end{cases} \quad (8.6)$$

For the Desbrun *et al.* (8.1) approximation Δ has element i, j given by

$$\Delta_{ij} = \begin{cases} \sum_{l \in N_1(i)} \frac{3}{2A(p_i)} (\cot \alpha_{il} + \cot \beta_{il}) & i = j \\ -\frac{3}{2A(p_i)} (\cot \alpha_{ij} + \cot \beta_{ij}) & j \in N(i), i \in N(j) \\ 0 & i \notin N(j) \end{cases} \quad (8.7)$$

From these matrices it can be seen that the discrete Laplace-Beltrami operator for vertex i at time t is given by i th row of the matrix product $\Delta P^{(t)}$. The equivalent formulation can be used to solve the diffusion equation for functions f on the surface \mathcal{M} . In such cases, the matrices $P^{(t)} \in \mathbb{R}^{3 \times N}$ are replaced with $F^{(t)} \in \mathbb{R}^{1 \times N}$, that has the function value $f(p_i)$ at time t as its i th element. In either case, the system can be solved using standard techniques for linear systems, although given the sparse nature of the matrix Δ , methods for solving sparse linear systems may be more appropriate. This is of particular relevance for analysis of a large number of data points. Desbrun *et al.* (1999) propose the use of an preconditioned bi-conjugate gradient descent methods to provide an iterative solution to the sparse linear system.

9. Proposed method of application

Application of mean curvature motion as described above using both Meyer and Desbrun forms of the discrete Laplace-Beltrami operator was found to be unsatisfactory for the purposes of surface metrology. Results obtained from these methods using simulated and experimental data in the form of surface meshes with boundary were found to have an unacceptable amount of shrinkage and drift in space. Due to the nature of surface metrology, precision is of major importance and as a consequence, the unpredictable results of mean curvature motion were considered to be unsuitable for data analysis.

As it is an important requirement for the filtered data to remain close to the initial set of data points, an alternative approach is proposed. Instead of performing diffusion of the geometry itself, a least-squares approximation is fitted to the surface data to provide a reference surface and diffusion filtering of the approximation residuals is performed on the geometry of the reference surface. Firstly, a least-squares NURBS surface approximation is fitted to the initial set of N measurement points $r_{i=1}^N$. This reference surface is denoted by \mathcal{M} (as defined in (3.1)). Points $p_i = \mathbf{x}(q_i) \in \mathcal{M}$ (where $q_i = (u_i^1, u_i^2)$) on the surface are then calculated for each measurement point r_i . The least-squares approximation residual e_i at this point is also calculated. In this way samples of a function $f : \mathcal{M} \rightarrow \mathbb{R}$ defined by $f(p_i) = e_i$ are generated. The idea is to then perform diffusion filtering of the residuals e_i on the new mesh obtained from the reference points p_i on the reference surface \mathcal{M} using the methods described in §8. Triangulation of the points q_i that form an approximate rectangular grid in parameter space is performed in the same way as proposed for mean curvature motion: form two triangles from each quadrilateral in the mesh by joining its lower left and top right vertices. This again ensures a valence of six for all interior vertices, and very closely approximates the convergence condition (8.3). By choosing to diffuse the least-squares residuals on the reference surface, the data is unable to drift too far from its initial configuration. Additionally, it is reasonable to assume (in the case of a good surface approximation) from statistical theory that the least-squares residuals e_i will be approximately normally distributed with mean zero ($e_i \sim N(0, \sigma_i)$). In such a case it would be expected that over time, the diffusion process would result in the residuals converging to their mean value $\bar{e} = \sum_{i=1}^N e_i$. Assuming the validity of this statistical reasoning and provided that surface \mathcal{M} is a good approximation to the initial data, it is reasonable to expect \bar{e} to be very close to zero. As a consequence, the limiting surface of this diffusion process will be very close to the reference surface \mathcal{M} .

(a) *Surfaces without boundaries*

Most of the literature on diffusion filtering deals with the case of Euclidean geometry or more general geometries where the data in question are perceived as measurements from an underlying manifold that has no boundary. In cases where the manifold has no boundary, the triangulation can be closed, and so there are no issues with evaluation of curvature at each point as every vertex has a complete set of one-ring neighbours. The use of (8.1) and (8.2) for calculation of curvature are not particularly satisfactory at edge vertices, and experimentation with these methods has not yielded good results at boundaries in such cases. At such a time that surface measurement data takes the form of a closed mesh without boundary this will not be an issue. Currently most surface measurement data take the form of surface sheets with a clear boundary and so a method of dealing with boundary vertices is required for a satisfactory data analysis.

(b) *Surfaces with boundaries*

Because of the undesirable results that we obtain for the Laplace-Beltrami operator at edge vertices, they are utilised only in the calculations (8.2) and (8.1) for the Laplace-Beltrami operator at interior vertices. They are included in the calcula-

tions but their actual diffused residual values are disregarded for analysis purposes. This ensures that only vertices that have a valence of six are actually filtered to ensure the reliability and accuracy of the filtered function values. Providing that the measured surface is initially sampled at a sufficiently large amount of points this approach should not result in the loss of a large percentage of data. Xu (2004) suggests that for diffusion of surfaces with a boundary, a possible way of dealing with the problem is to add extra surface points around the boundary to provide an outer layer of triangles. This results in the initial boundary vertices having an artificial valence of six. For surface fairing, where high accuracy may not be the chief consideration this may be an acceptable approach, but in a field such as surface metrology where data accuracy and reliability is of high importance this seems to be an unreliable way to proceed. For the method of filtering residuals on a reference surface, this problem would be exacerbated by the need to simulate a residual value for each new artificial surface point. This approach provides no means of assessing how much inaccuracy is introduced by the simultaneous extrapolation of geometry and simulation of function values. For these reasons, at this point in time the exclusion of boundary vertices for filtering purposes is proposed.

10. Computing simulation Studies

For the purposes of testing these methods, a simple NURBS surface (degree (4,4) with 6×6 control points) was created as the reference surface and is shown in figure 3. For the surface points a uniform rectangular mesh was created in the parameter domain and this was then triangulated in the manner described in §9. In order to simulate a realistic surface roughness sample, the reference surface residuals were selected as a subset of a stochastic model which generated a roughness surface (derived from the internet based surface metrology algorithm testing system of the National Institute of Standards and Technology (NIST 2010)). These residuals were then filtered using the diffusion equation as described previously using the Meyer form of the discrete Laplace-Beltrami operator (8.2). Figures 4,5,6, and 7 illustrate the results of the diffusion process at increasing values of the time parameter t that correspond to common choices of the cut-off wavelength λ_c . Due to the fact that the surface form change is much larger than the residuals, the surface residuals are plotted against their values in parameter space in order to enhance the visibility of the filtration effects. As mentioned in §9, the boundary residuals are not diffused and so only the internal vertex residuals are illustrated in figures 4,5,6 and 7.

11. Experimental studies

After the initial application of these methods to simulated data, diffusion filtering was performed on real surface measurement data. The data was obtained from CMM measurement of a portion of a worn knee replacement component. The data is composed of 60×35 points taken on an approximately rectangular grid. The approximating reference surface is a cubic NURBS surface with 14×17 control points and is illustrated in figure 8. As with the simulated data, the diffusion of the fitted surface residuals was implemented using the Meyer *et al.* approximation of the Laplace-Beltrami operator (8.2). Figures 9,10,11, and 12 show the results of diffusion of the residuals at increasing values of the time parameter. As with the

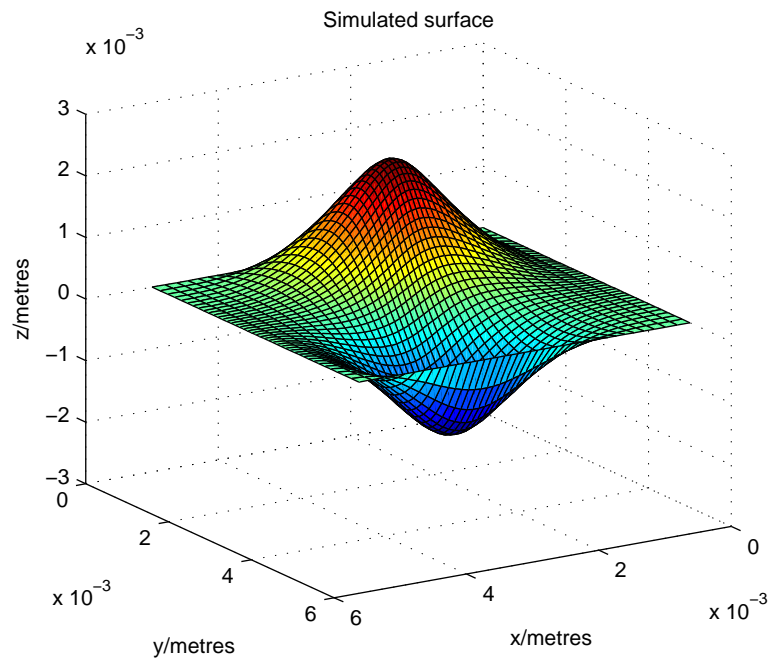


Figure 3. Simulated reference NURBS surface

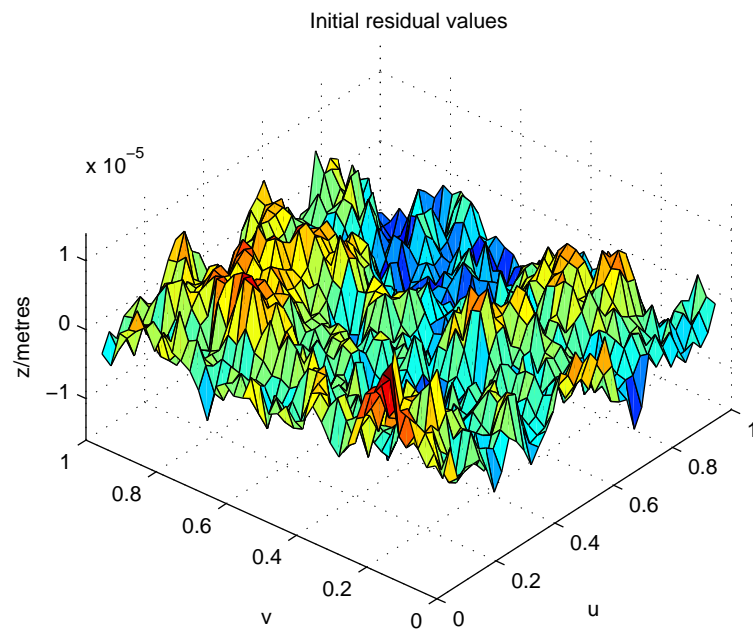
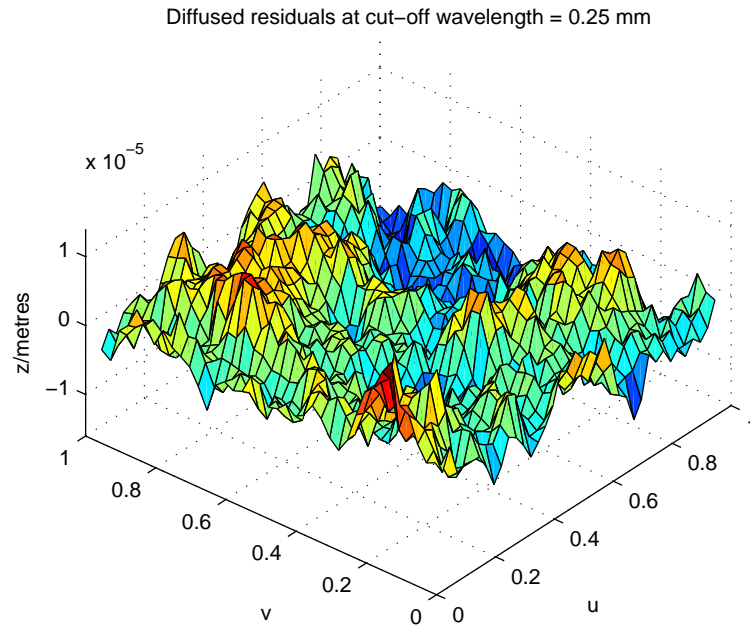
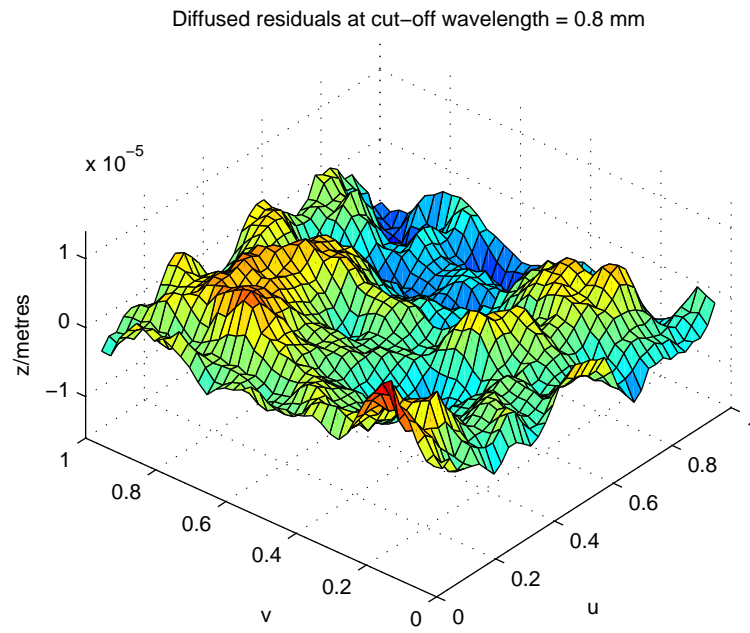


Figure 4. Initial surface residuals

Figure 5. Diffused residuals at $t = 0.0011$, $\lambda_c = 0.25\text{mm}$ Figure 6. Diffused residuals at $t = 0.0113$, $\lambda_c = 0.8\text{mm}$

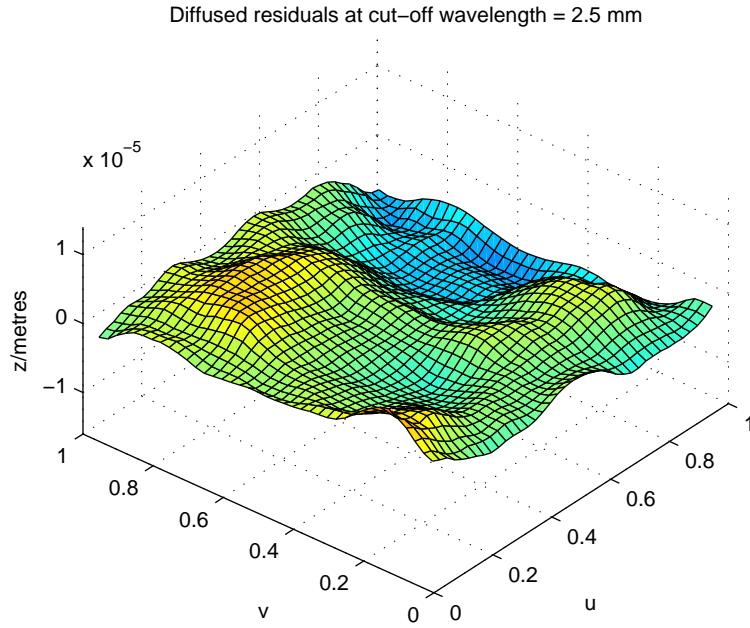


Figure 7. Diffused residuals at $t = 0.1100$, $\lambda_c = 2.5\text{mm}$

simulated data results, the residuals are plotted against the parameter values of the surface reference points so that the effects of filtration are clearly visible. Boundary vertices are again omitted from these figures for the same reasons as mentioned in §10.

12. Discussion

The results show that a potential way forward for filtration of freeform surface metrology data is to utilise the established field of partial differential equation filtering. In particular, diffusion filtering can be applied to obtain a Gaussian scale space for freeform surfaces due to its theoretical link with the linear Gaussian filter as described in §5. As PDE filtering is a wide and active area of research, the theory of these methods is well discussed in other research fields, such as image analysis. This paper is a pilot study and is intended to provide a useful starting point for solving freeform filtration difficulties by using PDEs. The proposed use of a reference surface to provide a manifold on which to apply the diffusion equation provides a method of ensuring that the filtered data does not deviate excessively from the initial data. This is an important requirement for analysing surface measurement data, and overcomes the undesirable mesh area shrinkage and spatial drift effects that were exhibited by experimentation with mean curvature motion. It is hoped that further research into these methods will yield a way to apply mean curvature motion in such a way that these undesirable aspects can be removed. Much more research into this area is required, but the results of the initial experimentation with these methods is encouraging.

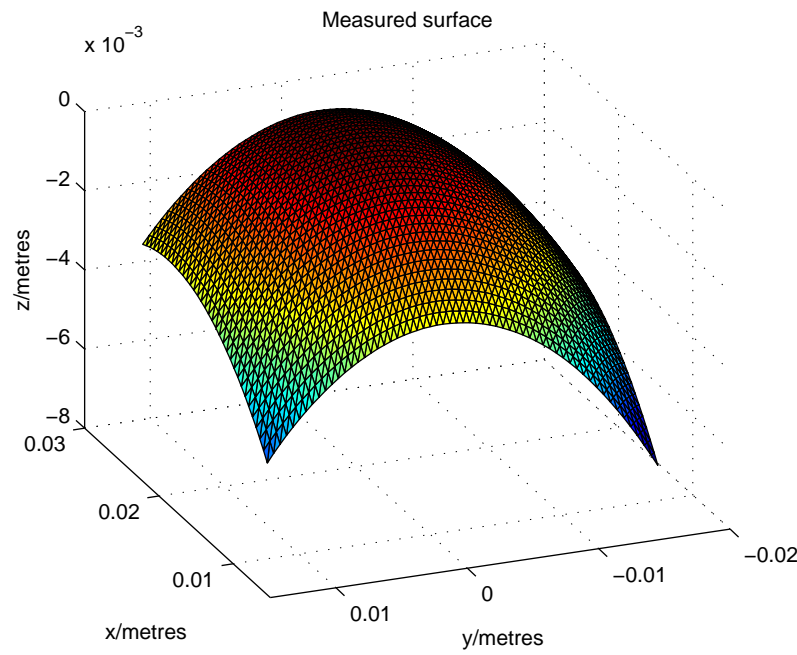


Figure 8. Measurement surface data obtained with CMM

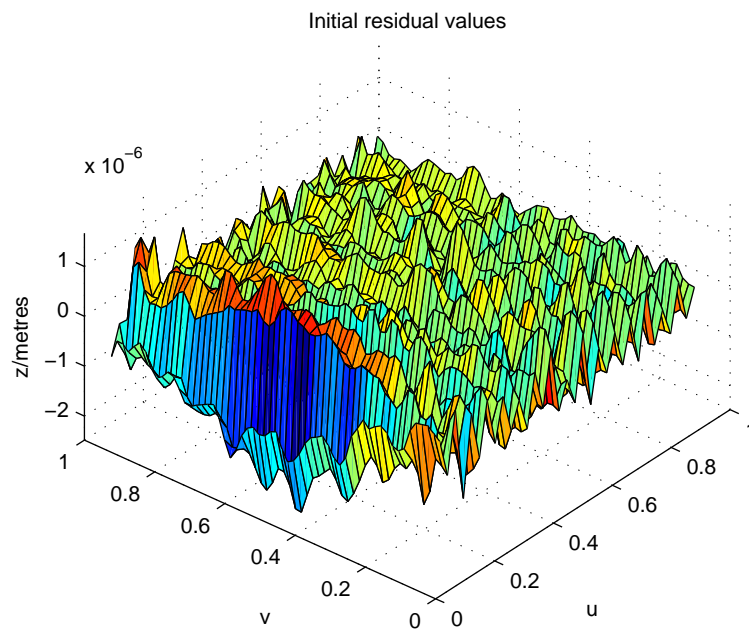
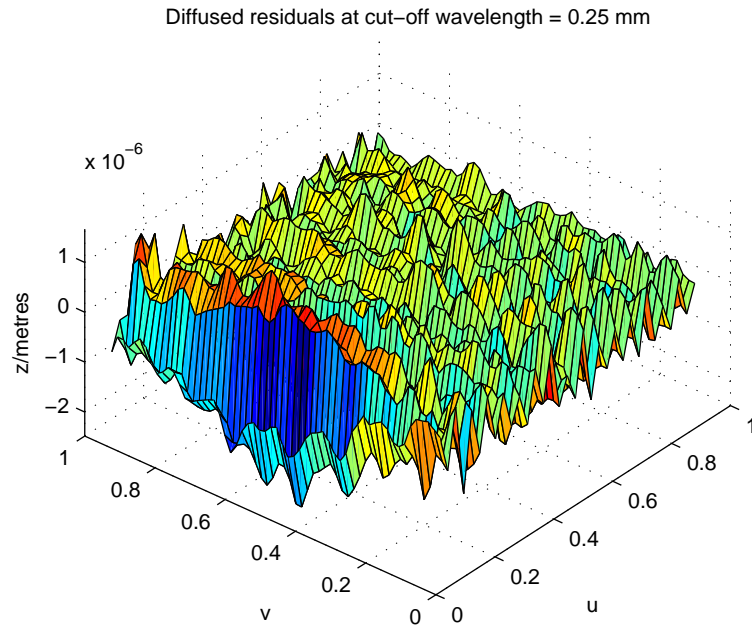
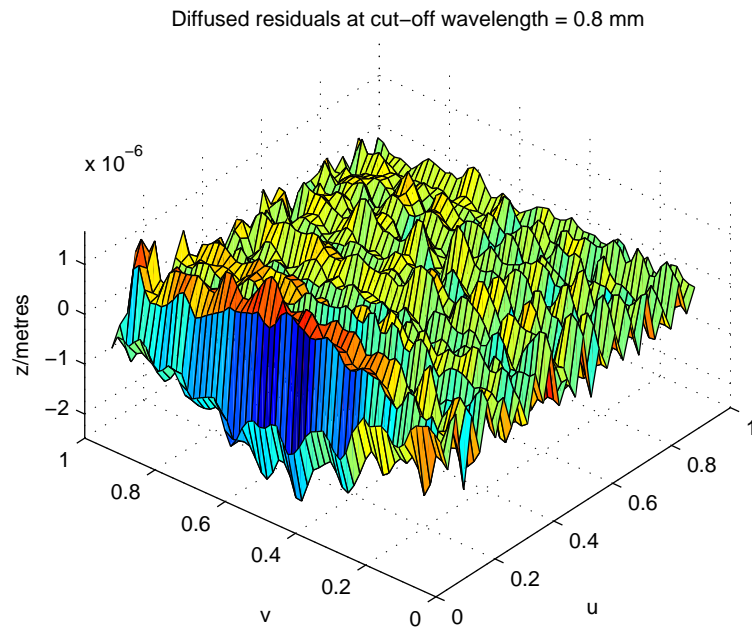


Figure 9. Initial surface residuals

Figure 10. Diffused residuals at $t = 0.0011$, $\lambda_c = 0.25\text{mm}$ Figure 11. Diffused residuals at $t = 0.0113$, $\lambda_c = 0.8\text{mm}$

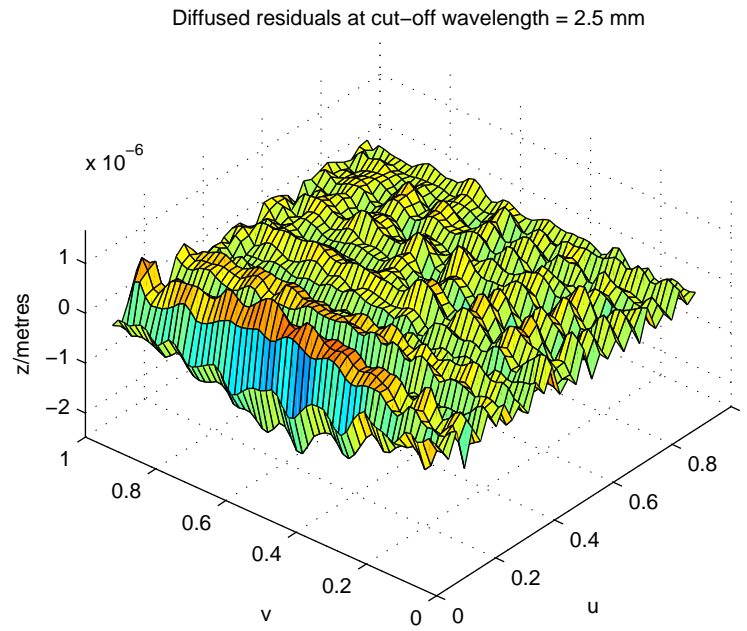


Figure 12. Diffused residuals at $t = 0.1100$, $\lambda_c = 2.5\text{mm}$

13. Future work

A key area of future research will be the application of this methodology to a large number of different types of freeform surface data, and to establish whether there are any particular surfaces for which the method yields very good or poor results. Other areas of interest will be development of ways of speeding up the algorithms, and an investigation into the propagation of uncertainty through the filter.

Other definitions for the discrete Laplace-Beltrami operator are available, and a deeper investigation of these would seem appropriate, particularly mesh free definitions. Experimentation with different types of (and higher order) geometric flow is another area that is likely to be worthy of attention. So far this paper has only considered linear isotropic diffusion as a means of filtering the data, but experimentation with anisotropic diffusion or other edge enhancing types of diffusion may lead to superior results, particularly in the analysis of structured surfaces. Finally it would be desirable to try and establish a theoretical link between the cut-off wavelengths of the linear areal Gaussian filter and the time step in the evolution of the diffusion equation.

Acknowledgements

X. Jiang gratefully acknowledges the Royal Society under a Wolfson-Royal Society Research Merit Award and the authors gratefully acknowledge the European Research Council for its "Ideal Specific programme" ERC-2008-AdG 228117-Surfund.

Nomenclature

\mathcal{M}	2-dimensional manifold embedded in \mathbb{R}^3
U	2-dimensional parameter space
$(u^1, u^2) \in U$	General coordinates of a point in parameter space
$\mathbf{x} : U \rightarrow \mathcal{M}$	Parametrization of a surface \mathcal{M}
\mathbf{x}_{u^i}	Partial derivatives of \mathbf{x} with respect to parameter u^i . Defines the surface tangent vector at a point p in the direction of the u^i parameter
\mathbf{n}	Surface normal vector at a point p
$H(p)$	Mean curvature of a surface at a point p
G_{ij}	Elements of the first fundamental form matrix G
G^{ij}	Elements of the inverse of the first fundamental form matrix G^{-1}
$\Delta_{\mathcal{M}} f$	Laplace-Beltrami operator applied to a function f defined on \mathcal{M}
λ_c	Cut-off wavelength
α	A constant chosen to provide 50 percent transmission characteristic at the cut-off wavelength
$s(x, y)$	Weighting function of the linear areal Gaussian filter
σ	Standard deviation parameter of a Gaussian function
M	A triangular vertex mesh
$[p_i, p_j]$	Edge formed from straight line segment between vertices p_i and p_j
$[p_i, p_j, p_k]$	Triangle composed of vertices p_i , p_j and p_k
$A(p_i)$	Sum of areas of all triangles that contain vertex p_i
$A_M(p_i)$	Area of the region containing p_i formed by joining circumcentres of all triangles that contain vertex p_i
$N(i)$	Set of one-ring neighbours of vertex p_i
q_i	Parameter space coordinate corresponding to the surface point p_i
e_i	Approximation residual at a point p_i
$N(\mu, \sigma)$	Gaussian distribution with mean parameter μ and variance σ^2
t	Forward time parameter of the diffusion equation

References

- Bajaj, C. & Xu, G. 2003 Anisotropic diffusion of surfaces and functions on surfaces, *ACM Trans. Graphics*, **22/1**, 4-32.
- do Carmo, M. P. 1993 Riemannian geometry. Boston: Birkhäuser.
- Clarenz, U., Diewald, U. & Rumpf, M. 2000 Anisotropic geometric diffusion in surface processing. In *IEEE Visualization, Salt Lake City, Utah, 2000*, pp. 397-405.
- Clayor, N. E., Combs, D. M., Lechuga, O. M., Mader, J. J. & Udayasankaran, J. 2004 An overview of freeform optics production. In *Proc. of ASPE Winter topical meeting: free-form optics: design, fabrication, metrology, assembly, North Carolina, USA, 45 February*.

- Desbrun, M., Meyer, M., Schröder, P. & Barr, A. H. 1999 Implicit fairing of irregular meshes using diffusion and curvature flow, In *SIGGRAPH 99: Proceedings of the 26th Annual Conference on Computer Graphics and Interactive Techniques, 1999*, pp. 317-324.
- ISO 11562: 1996 Geometric product specification (GPS) Surface Texture: profile method metrological characteristics of phase correct filters.
- ISO/FDIS 16610-21: 2010 Geometrical product specifications (GPS) - Filtration - Part 21: Linear profile filters: Gaussian filters
- ISO/CD 16610-61: 2010 Geometrical product specifications (GPS) - Filtration - Part 61: Linear areal filters: Gaussian Filters
- ISO/TS 16610 series: 2010 Geometrical Product Specification (GPS) - Filtration.
- ISO/FDIS 25178-2: 2010, Geometrical Product Specification (GPS) - Surface Texture: Areal - Part 2: Terms, definitions and surface texture parameters.
- Jiang, X., Scott, P. J., Whitehouse, D. J. & Blunt, L. 2007 Paradigm Shifts in surface metrology. Part I. Historical philosophy, *Proc. R. Soc. A* **463**, 2049–2070.
- Jiang, X., Scott, P. J., Whitehouse, D. J. & Blunt, L. 2007 Paradigm Shifts in surface metrology. Part II. The current shift, *Proc. R. Soc. A* **463**, 2071–2099.
- Jiang, X., Zhang, X. & Scott, P. 2010 Template matching of freeform surfaces based on orthogonal distance fitting for precision metrology, *Meas. Sci. Technol.*, **21**, 045101.
- Liu, D., Xu, G. & Zhang, Q. 2008 A discrete scheme of Laplace-Beltrami operator and its convergence over quadrilateral meshes, *Comput. Math. Appl.*, **55/6**, 1081–1093.
- Meyer, M., Desbrun M., Schröder, P. & Barr, A. H. 2002 Discrete differential geometry operators for triangulated 2-manifolds, In *International Workshop on Visualization and Mathematics, Berlin, Germany, 2002*, pp. 35–57.
- Surface metrology algorithm testing system, NIST, USA, <http://syseng.nist.gov/VSC/jsp/index.jsp>
- Perona, P. & Malik, J. 1987 Scale space and edge detection using anisotropic diffusion, In *IEEE Computer Society Workshop on Computer Vision, 1987*.
- Piegl L. & Tiller, W. 1997 *The NURBS book*, 2nd edn. New York: Springer.
- Weickert, J., 1998 Anisotropic Diffusion in Image Processing. Stuttgart: B.G. Teubner.
- Witkin, A. P. 1983 Scale-space filtering. In *Proc. Eighth Int. Joint Conf. on Artificial Intelligence, Karlsruhe, West Germany, August, 1983*, pp. 1019-1022.
- Xu, G. 2004 Convergence of Discrete Laplace-Beltrami Operators over Surfaces *Comput. Math. Appl.*, **48**, 347–360.